Specifications



liquid level control relay RM35-L -24..240 V AC/DC

RM35LM33MW

Main

Range of product	Harmony Control Relays	
Relay type	Level control relay	
Product or component type	Level control relay	
Relay name	RM35L	
Relay monitored parameters	Detection by resistive probes	
time delay	Adjustable 0.15 s, +/- 10 % Tt- time delay upon fault	
Switching capacity in VA	1250 VA	
Minimum switching current	10 mA at 5 V DC	
Maximum switching current	5 A AC/DC	
power consumption	5 VA AC	
Measurement range	250 Ohm1 MOhm	
Utilisation category	AC-12 conforming to IEC 60947-5-1 AC-13 conforming to IEC 60947-5-1 AC-14 conforming to IEC 60947-5-1 AC-15 conforming to IEC 60947-5-1 DC-12 conforming to IEC 60947-5-1 DC-13 conforming to IEC 60947-5-1	

Contacts type and composition 2 C/O

Complementary

Reset time	1750 ms
Maximum switching voltage	250 V AC/DC
[Un] rated nominal voltage	24240 V AC/DC 50/60 Hz, non self-powered
Supply voltage limits	20.4264 V AC/DC
operating voltage tolerance	- 15 % + 10 % Un
power consumption	1.5 W DC
Output contacts	2 C/O
nominal output current	5 A
delay at power up	0.6 s
Measurement accuracy	+/- 10 % of the full scale value +/- 20 % for the HS range
Repeat accuracy	+/- 2 % for time delay
Measurement error	0.5 %/°C with temperature variation

Price is "List Price" and may be subject to a trade discount - check with your local distributor or retailer for actual price.

Sensitivity scale	0.255 kOhm LS (Low Sensitivity) 5100 kOhm St (Standard Sensitivity)
	50100 kOhm HS (High Sensitivity)
Sensitivity adjustment	5100 %
Maximum supply current for sensors	1 mA
Cable capacitance	1 nF at HS (High Sensitivity) for probe cable
	2.2 nF at St (Standard Sensitivity) for probe cable
	4.7 nF at LS (Low Sensitivity)
Marking	CE : 73/23/EEC
	CE : EMC 89/336/EEC
Overvoltage category	III conforming to IEC 60664-1
Insulation resistance	> 500 MOhm at 500 V DC between supply and relay output conforming to IEC 60255-5
	> 500 MOhm at 500 V DC between measurement and relay output conforming to IEC 60664-1
	> 1 MOhm at 500 V DC between supply and measurement conforming to IEC 60255-5
	> 500 MOhm at 500 V DC between supply and relay output conforming to IEC 60664-1
	> 500 MOhm at 500 V DC between measurement and relay output conforming to IEC 60255-5
	> 1 MOhm at 500 V DC between supply and measurement conforming to IEC 60664-1
[Ui] rated insulation voltage	250 V conforming to IEC 60664-1
Operating position	Any position without derating
Connections - terminals	Screw terminals, 1 x 0.51 x 4 mm ² (AWG 20AWG 11) solid without cable end Screw terminals, 2 x 0.52 x 2.5 mm ² (AWG 20AWG 14) solid without cable end Screw terminals, 2 x 0.22 x 1.5 mm ² (AWG 24AWG 16) flexible with cable end Screw terminals, 1 x 0.21 x 2.5 mm ² (AWG 24AWG 12) flexible with cable end
Tightening torque	0.61 N.m conforming to IEC 60947-1
Housing material	Self-extinguishing plastic
Local signalling	LED (yellow) for relay ON
	LED (green) for power ON
	LED (yellow) for timer ON
Mounting support	35 mm symmetrical DIN rail conforming to IEC 60715
Electrical durability	100000 cycles
Mechanical durability	3000000 cycles
Operating rate	<= 360 operations/hour full load
Measurement range	0.251000 kOhm
Safety reliability data	B10d = 170000
	MTTFd = 182.6 years
Width	35 mm
control type	Without test button

Environment

Immunity to microbreaks	100 ms DC 90 ms AC
Electromagnetic compatibility	Emission standard for industrial environments conforming to IEC 61000-6-4 Emission standard for residential, commercial and light-industrial environments conforming to IEC 61000-6-3 Immunity for industrial environments conforming to NF EN/IEC 61000-6-2
Standards	IEC 60255-6

Product certifications	CSA GL UL C-Tick GOST	
Ambient air temperature for storage	-4070 °C	
Ambient air temperature for operation	-2050 °C	
Relative humidity	95 % at 55 °C conforming to IEC 60068-2-30	
IP degree of protection	IP20 (terminals) conforming to IEC 60529 IP30 (casing) conforming to IEC 60529	
Pollution degree	3 conforming to IEC 60664-1	
Dielectric test voltage	2 kV, 1 min AC 50 Hz conforming to IEC 60255-5 2 kV, 1 min AC 50 Hz conforming to IEC 60664-1	

Packing Units

Unit Type of Package 1	PCE
Number of Units in Package 1	1
Package 1 Height	4.400 cm
Package 1 Width	7.800 cm
Package 1 Length	9.500 cm
Package 1 Weight	134.000 g
Unit Type of Package 2	S03
Number of Units in Package 2	48
Package 2 Height	30.000 cm
Package 2 Width	30.000 cm
Package 2 Length	40.000 cm
Package 2 Weight	7.155 kg
Unit Type of Package 3	P06
Number of Units in Package 3	384
Package 3 Height	75.000 cm
Package 3 Width	60.000 cm
Package 3 Length	80.000 cm
Package 3 Weight	65.660 kg

Contractual warranty

Warranty

18 months

Lenvironmental Data

Schneider Electric aims to achieve Net Zero status by 2050 through supply chain partnerships, lower impact materials, and circularity via our ongoing "Use Better, Use Longer, Use Again" campaign to extend product lifetimes and recyclability.

Environmental Data explained >

How we assess product sustainability \geq

${\mathcal Q}$ Environmental footprint	
Carbon footprint (kg.eq.CO2 per CR, Total Life cycle)	43
Environmental Disclosure	Product Environmental Profile

Use Better

Materials and Substances	
Packaging made with recycled cardboard	Yes
Packaging without single use plastic	Yes
EU RoHS Directive	Pro-active compliance (Product out of EU RoHS legal scope)
REACh Regulation	REACh Declaration

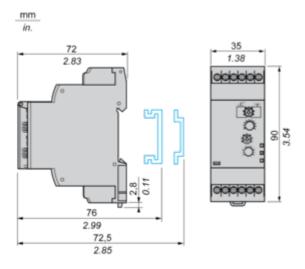
Use Again

$^{\circlearrowright}$ Repack and remanufacture	
Circularity Profile	End of Life Information
Take-back	Νο

Dimensions Drawings

Level Control Relays

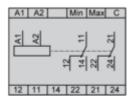
Dimensions and Mounting



Connections and Schema

Level Control Relays

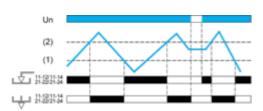
Wiring Diagram



Technical Description

Function Diagrams

Control of Two Levels Fill/Empty function

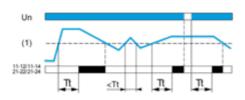


Legend

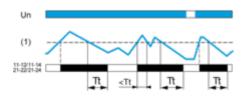
Un Supply voltage (1) Min. level (2) Max. level 11-12/11-14, 21-22/21-24 Output relay connections Relay status: black color = energized.

Control of One Level

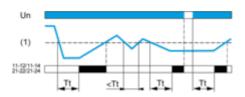
Empty function T on



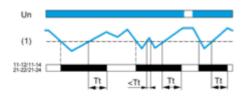
Empty function T off



Fill function T on



Fill function T off



Legend

Tt Time delay after crossing of threshold Un Supply voltage (1) Level threshold 11-12/11-14, 21-22/21-24 Output relay connections

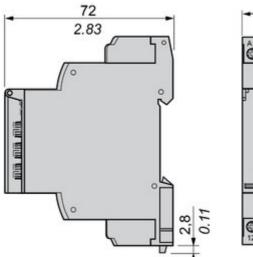
Relay status: black color = energized.

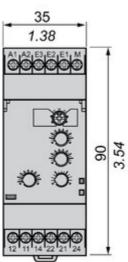
Technical Illustration

Dimensions

mm

in.





Offer Marketing Illustration

Product benefits / Features

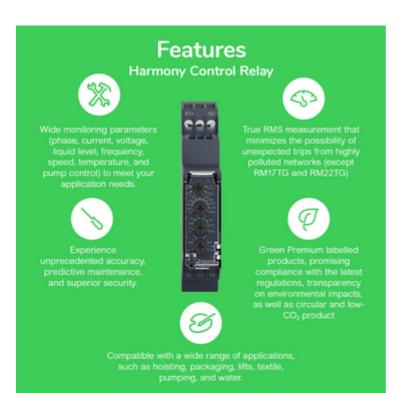


Image of product / Alternate images

Alternative











